

- Trace the food items and colour them using the banner as a model.
- Listen to the 'Can I have some bananas?' song and number the food items. Then sing.











5 LOOK, LISTEN AND COKOUR. Publishers S.A.

- 6 W MAKE AND SING. THEN PLAY.
- Listen to the dialogues and circle the correct food item(s) in each speech bubble.
- Listen to your teacher (see TB) and colour the food items.
- Make the cards (see cut-outs) while singing the 'Can I have some bananas?' song. Then play games with the cards (see TB).

OT'S STORY TIME!





8 (28) 🃗 LISTEN AND POINT.











- Focus on language: Can I have some cheese, please? Here you are.
 Big sandwiches and small sandwiches.
 How many? Two tomatoes.
- Look at the frames and listen to the story.
- Listen to the story again and point to each frame.







- Look at the frames and stick the missing elements.
- Listen to the story and number the frames in Activity 9. Then roleplay.
- Listen to the story again and circle the ingredients Sally requests.






- Find the stickers to complete the sequences. Then listen to the chant, repeat and clap.
- Listen to the chant and stick the missing element. Then listen again and repeat. Focus on intonation of requests.








- Distento the dialogue and tick the correct fruit in each pair. Then roleplay.
- Mini-dictionary: Listen to the chant (track 25) and stick. Trace the words and repeat the chant.





3 PICNIC TIME!




- Listen to your teacher (see TB), find and colour the food items. Then answer: Who's this? What's this?
- Colour the food items paying attention to the dots. Then play 'Noughts and Crosses' with your teacher.



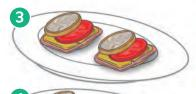


LOOK, LISTEN AND MATCH.









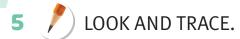









- Look at the pictures and answer: What's in the sandwiches? Then listen to the story again and match the characters to their sandwiches.
- Look at the scenes and circle eight differences. Then follow your teacher's lead to say what's different.





- Trace the lines to see which tomatoes each character wants. Then answer: How many? What colour? Big or small?
- Listen to your teacher (see TB) and tick the correct picture in each pair.