

Lesson 1 Vocabulary

1 Write the words in the diagram. Then add more words.











in the city

rocks













2 Read and complete the definitions.

1 This is a place where people make objects with machines.

2 This is a place where people grow fruit and vegetables.

3 This is a place where _

3 Your turn! Write about where you live. Circle and write.

There is / isn't an airport where I live. 1 (airport)

2 (motorways) There are some / aren't any motorways where I live.

3 (lake)

4 (fields)

5 (traffic jams)

6 (factory)

factory

airport

lake

Compare your sentences with a friend. Are they the same?



1 Read and complete the sentences. Then circle the correct words.

Curious about grammar: There was / There were There <u>Was</u> There ____ ____ an there a a stream. lake? airport. There ___ There ___ there ? some factories. any fields. any roads? 1 We use was and wasn't with singular / plural nouns.

- **2** We use **any** in **positive** / **negative** sentences with plural nouns.
- 3 We use **any** in questions with **singular / plural** nouns.
- 2 🐋)) Listen and tick ✓ or cross 🗙. Then write the sentences.



1 There weren't any factories.	'
--------------------------------	----------

- 2 There
- 3 Order and write the questions. Then write the answers.

1 bus / the / Was / a / there / street? / in
Was there
2 /: ///
2 any / in / Were / motorbikes / the / there / street?
3 Were / street? / scooters / in / any / there / the



Lesson 3 Story

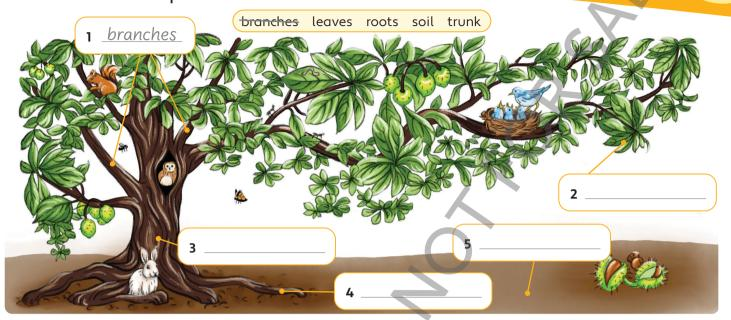
THE small seeds THE THE

1 Read the story again. Read and complete the review.

CO	untryside forests ground	inspirational older	seeds streams village	
in the 2 water for the go There aren't an women how to 6	spirational story from K	village to study. When she vater in the 4in cans. When the seeds at the trees and create new	and there are street returns, everything is di . Wangari shows grow, the women plant th	eams with fferent. the nem in the
	nis story for children who are	e 8th	an six and I give it four a	nd
a half stars. - Jay from The I	Eagles			
2 Were th 3 When W 4 Were th 5 Was th	ere a forest near Wangari's onere any chickens in Wangar Wangari returned to the villo mere any new houses in the villo ere a factory in the new fore ere a stream in the new fore	ri's garden? age, were there many tre village? est?	-	vas.
3 👊 ») What can	Lisa do to help the env	vironment? Listen an	d tick ✓ or cross X.	
			easy things you can do to tect the environment.	How is the environment
Wangari grows seeds in cans. What other ects can you use for growing seeds?	4 Think! What o		rotect the environme	in danger?

Natural science

1 Look and label the picture.



2 Complete the sentences about why trees are important.

3 Finish the letter. Say why your town needs more trees.

Dear Mayor, I'm a pupil at School, and I'm writing to you about the street in front of our school. There are traffic jams every day and there's a lot of pollution. This isn't good for our health. We think that the town needs to plant trees in the street. Trees are important because I hope you can help us. Yours,	Curiosity Corner Children in the UK play a game called conkers. What is it?
	Investigate.

Lesson 5 Grammar and Communication

1 Read and complete the sentences. Then circle the correct words.

Curious about grammar: countable and uncountable nouns					
Uncountable	+	There <u>was</u> some grass.	-	There	_ any grass.
Countable	+	There some cars.	-	There	_ any fields.
1 We use was and wasn't with countable / uncountable nouns. 2 We use were and weren't with plural countable / uncountable nouns.					

2 Complete the table with countable and uncountable nouns.

birds clean air flowers grass noise plants trees water

Countable	Uncountable
birds	



3 Read and circle the correct verb. Then look at the photo and write *T* (true) or *F* (false).

1	There was / were some trees.	T
2	There was / were clean air.	
3	There was / were some cars.	
4	There was / were lots of flowers.	
5	There wasn't / weren't any pollution.	
6	There wasn't/weren't any grass.	



4 (1) Sounds good! Listen and write the number of words you hear. Listen again and write. Then say the sentences.

1	7	There weren't any trees in the garden.
2		<u>~</u>
3		
4	$\vec{\exists}$	

Read the visitor's guide. Answer the questions.

Central Park

More than 42 million visitors visit Central Park every year. Here are some of our favourite places in the park.



The Sheep Meadow

In the past there were sheep on this big field. But now people come here to have picnics and fly kites. The view of the city from the Sheep Meadow is incredible!

Rat Rock

Rat Rock is in the south of the park. It's 4.6 metres high and lots of people enjoy climbing it. If you like rock climbing, this is the perfect place for you.



The Ramble

This small forest is a great place to go for a walk in summer. There's a lot of shade and there's a pretty stream. About 230 species of birds live in this forest so it's great for birdwatching, too.

1 How many people visit Central Park each year?	More than
2 Where can people fly kites?	
3 Where can people go if they want to see wildlife?	
4 What can people do at Rat Rock?	

2 🐋)) Listen to Libby and Alfie talking about green spaces. Complete the sentences. Write 1, 2 or 3 words.

I Libby would like to $_{\scriptscriptstyle -}$	nave a pichlo in Central Park.	
2 Alfie would like to _		from the Sheep Meadow.
3 You can	7	_ in Hyde Park in London. 🤞
4 There's a		_ in Hyde Park.





3 Your turn! Write about a green space in your country.

I Which green space do you like visiting?	I I like visiting	
2 Where is it?	2	_
3 What can you see there?	3	city Corner
6		curiosity Corner Can you go
4 What do you do there?	ц	skiing in Central Park? Investigate.
T What ao you ao there:		Park: Investigate.

1 (in Listen to the instructions. Order the pictures.

















2 Read and match with Activity 1. Circle the words for ordering information.

First mix the flour, the eggs and milk in a bowl.

Next, you need to draw some lines. (Go straight on. Then at North Street turn left into Bridge Street.

Finally, lie down and relax.

3 Read and order the instructions for the seed packet.

• Next, make a hole in the soil.

· Finally, water the seed.

IMPORTANT

Water the plant once a week.

INSTRUCTIONS

· First, find a sunny place in your garden.

Singing Tree

This tree grows up to ten metres tall. It's got a thick trunk and long branches. Its leaves are long and purple. They sing on a windy day!

Next, cover the seed with soil.

· Then, put one seed in the hole.

4 Read the seed packet again. Find and write.

1 The name of the plant: _

2 Where to plant it: _

3 When to water it: _

5 Plan your seed packet for an imaginary plant.

Plant's name: _____ tall and _____ wide

Description: It's got _____

- Planting zone: sunny / shady
- Water: every day / once a week / twice a week
- Warning: Is the plant poisonous? Yes / No

INSTRUCTIONS

- First, _____
- Next,____
- Then, ___
- Finally, _____



Don't forget to use ordering words in the instructions.

6 Create your seed packet.

INSTRUCTIONS

• First, ___

• Next, _____

•

•

⚠ IMPORTANT! ⚠

Creativity Corner Imagine you're


Imagine you're a bee. Describe your imaginary plant.



1 Think about the new words in this unit. Read and write.

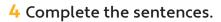


2 Look at the picture and write sentences. Use there was / there were in the positive and negative.



3 Look at the picture again and write questions. Then write the answers.

1 (an airport)	Was there	_ ?	
2 (rocks)		_	
3 (a lake)			
4 (factories)		_	



1 The leaves provide sh<u>ade</u> in the summer.

2 The leaves help to c_____ the a____ .

3 The branches provide sh_____ for birds.

4 The tr_____ give us wood for building.

5 Scientists use the flowers, seeds and r_____ for medicine.

6 The roots grow down through the s_____



5 Look and write positive and negative sentences about countable and uncountable things.



1 (grass / sand)

There was some grass.

2 (trees / flowers) There weren't

3 (rubbish / water)

4 (insects / cats)

The	re wa	sn't o	iny so	and.	

6 Complete the instructions for growing a plant.

Alex: Can I 1 plant some seeds with you, Milly?

Milly: Yes, of course. 2 ______, put some soil in a pot.

Alex: OK. What 3

Milly: Next, make a hole in the soil. 4 ______, sprinkle the seeds in the hole.

Alex: Like this?

Milly: Yes, that's great. Next, cover the 5 ______ with soil. 6 ______ , water the seeds.

7 Read and reflect. Circle a number.

Thinkabout Unit 3

I can remember and use the vocabulary in this unit.

I can read and understand the texts in this unit.

I can understand and use the grammar in this unit.

I can talk about why trees are important.

🙁 1 2 3 4 5 🙂

<mark>;;</mark> 1 2 3 4 5 🙂

1 2 3 4 5 C

😕 1 2 3 4 5 🙂



Practise writing new words from memory. Then check your spelling.